FEATURES

- Features patent-pending "high tech" packings:
- -dynamic low-pressure seal retainer
- -superior low-pressure seal
- -innovative intermediate ring
- -superior high-pressure seal
- Ceramic plungers
- Patent-pending inlet/outlet valve cage
- Nickel-plated forged brass manifold with an exclusive lifetime warranty
- · Heavy-duty tapered roller bearings
- Specifically designed to handle rigorous duty cycles, high temperatures and chemicals
- Ideal for use in car wash and other high pressure cleaning applications





SPECIFICATIONS

| Pump Model | HTCK4050S | | | |
|---------------------------|--------------------------------|---------|--|--|
| Maximum Volume | 40.0 GPM 45.0 GPM | | | |
| Maximum Pressure | 1500 PSI | | | |
| Maximum RPM | 800 RPM | 900 RPM | | |
| Horsepower | 41.1 HP | 46.2 HP | | |
| Maximum Inlet Pressure | 125 PSI | | | |
| Minimum Inlet Pressure | 3 ft. water (2.6 in. Hg) | | | |
| Maximum Fluid Temperature | 185°F | | | |
| Bore (in / mm) | 1.6 in./40 mm | | | |
| Stroke (in / mm) | 1.9 in./50 mm | | | |
| Oil Capacity | 124.4 oz Use GP 220 Series Oil | | | |
| Inlet Port Thread | 1-1/2"-11 NPT-F | | | |
| Discharge Port Thread | 1"-11 NPT-F | | | |
| Shaft Diameter | 1.9 in./40 mm | | | |
| Weight | 157 lbs. | | | |
| Dimensions - Nominal | 20.7" x 14.5" x 9.9" | | | |







HTCK4050S

Instructions and Recommendations for the Installation of

HT Series Pumps

The high-temperature pumps of the HT series have been designed for use in applications where the water must be pre-heated, such as in carwash, food and pharmaceutical industries.

Maximum temperature of the water through the pump is 185°F (85°C).

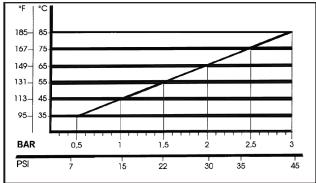
In order to obtain maximum performance in terms of duration of seals and valves, it is necessary to respect a few simple rules, as follows:

1) In order to avoid damage caused by cavitation, the pump must be pressure fed.

The higher the inlet pressure, the longer the life of the wet end of the pump.

When working at 185°F (85°C), the minimum feed pressure - measured directly in the inlet port of the pump when it is working - is 45 psi (3 bar).

The minimum feed pressure according to the different temperatures are:



Naturally, if the application allows for feeding the pump with 45 psi (3 bar) even at low temperatures (for example: 115^OF/45^OC the life of the wet end of the pump will be even longer.

- 2) The plumbing which feeds the pump must be of a diameter at least equal to the inlet port.

 Also, follow the suggestions below:
 - a) Make the plumbing as short and straight as possible, preferably in an upward direction to facilitate the expulsion of eventual air bubbles naturally if compatible with the requirements of the system.
 - b) It is always useful to put a filter at the inlet with capacity of 4 to 5 times the flow of

the pump, for example for a 4 gpm (15 l/min) pump, put a filter from 16 to 20 gpm (60-75 l/mi). The mesh size suitable for this application is 0.016" (.4 mm).

c) It is extremely important to put a pressure switch on the suction port of the pump, and in any case downstream from the filter, so that it can stop the pump should the feed pressure drop by 20% due to the filter clogging or failure of the feed pump, etc.

3) Change of oil

We recommend the first oil change after the first 50 hours, with the pump stopped and the oil still warm.

This change is not recommended because the oil has lost its properties, but rather to eliminate the impurities that have gotten into the oil during the running-in phase. If these impurities are not removed, but are allowed to remain in the oil, they may cause premature wear to the moving parts and the oil seals. After this initial change, the oil can then be changed every three months or 300 hours of operation thereafter.

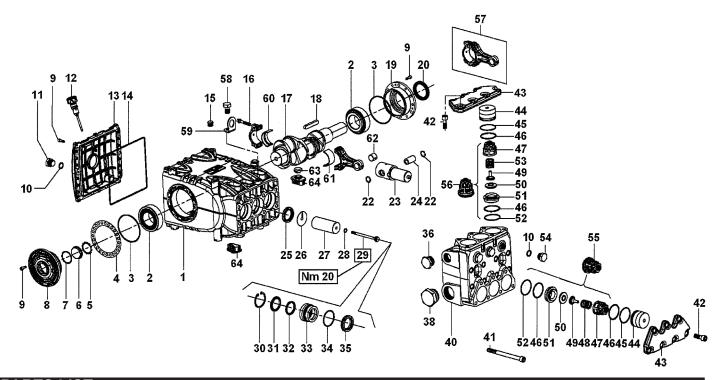
Please note: If the pump works in conditions with high humidity and with sharp temperature changes, it is possible that condensation will appear inside the crankcase, which mixing with the oil can change its properties. This is easy to see because the oil changes to a white, milky color.

If the pump does not have excessive water leaking from the packings, and the oil becomes milky, the oil has to be changed more frequently. The percentage of water in the oil must not exceed 20%.

Use Oil per the following chart:

| BRAND | TYPE | | |
|--------------|-------------------------|--|--|
| GENERAL PUMP | SERIES 220 | | |
| BP | ENERGOL HLP 220 | | |
| CASTROL | Hyspin VG220, Magna 220 | | |
| MOBIL | DTE OIL BB | | |
| SHELL | TELLUS C 220 | | |
| TOTAL | CORTIS 220 | | |





| PAR | PARTS LIST | | | | | | | | | | |
|------|------------|---------------------------|-----|------|----------|-------------------------------------|-----|------------|----------|------------------------|-----|
| ITEM | PART NO. | DESCRIPTION | QTY | ITEM | PART NO. | DESCRIPTION | QTY | ITEM | PART NO. | DESCRIPTION | QTY |
| 1. | 71010022 | Crankcase | 1 | 24. | 97743000 | Wrist Pin | 3 | 47. | 36204551 | Valve Guide | 6 |
| 2. | 91859000 | Bearing, Tapered Roller | 2 | 25. | 90167800 | Plunger Rod Oil Seal | 3 | 48. | 94754000 | Spring, Outlet | 3 |
| 3. | 90391800 | O-ring | 2 | 26. | 96714000 | Flinger Washer | 3 | 49. | 36208651 | Valve Guide | 6 |
| 4. | 71220081 | Shim, 0.1 mm | 1 | 27. | 71040509 | Plunger, 40 mm | 3 | 50. | 36208502 | Valve, Spherical | 6 |
| | 71220381 | Shim, 0.25 mm | _1_ | 28. | 90367100 | O-ring | 3_ | <u>51.</u> | 36204156 | Valve Seat | 6 |
| 5. | 90075600 | Retainer | 1 | 29. | 71219566 | Plunger Bolt | 3 | 52. | 90524000 | Anti-extrusion Ring | 6 |
| 6. | 70211801 | Oil Level Indicator | 1 | 30. | 90079700 | Circlip | 3 | 53. | 94755000 | Spring, Ø 25.2x26 | 3 |
| 7. | 90387700 | O-ring | 1 | 31. | 71218970 | Spacer | 3 | 54. | 98218300 | Plug, G1/2"x13 | 3 |
| 8. | 71150122 | Side Cover, Sight Glass | 1 | 32. | 90245000 | L.P. Seal, 40 mm | 3 | 55. | 36713601 | Valve Assy., Inlet | 3 |
| 9. | 99186700 | Screw, M6 x 18 | 20 | 33. | 71216670 | Retainer, Intermediate, 40 mm | 3_ | <u>56.</u> | 36713701 | Valve Assy., Outlet | 3_ |
| 10. | 701115 | O-ring | 4 | 34. | 90389100 | O-ring | 3 | 57. | 71030701 | Connecting Rod | 3 |
| 11. | 98218300 | Plug, 1/2"G Nickel-plated | 4 | 35. | 90246000 | H.P Seal, 40 mm | 3 | 58. | 99512000 | Screw, M1x1.5x25 | 1 |
| 12. | 98212000 | Oil Dipstick | 1 | 36. | 638295 | Plug, 1" NPT, SS, OPTIONAL | 1 | 59. | 71223074 | Bracket | 1 |
| 13. | 71160022 | Crankcase Cover, Rear | 1 | 38. | 638298 | Plug, 1-1/2" NPT, SS, OPTIONA | | 60. | 90924300 | Babbit, Back | 3 |
| 14. | 90400000 | O-ring | 1 | 40. | 71123341 | Manifold, Nickel-plated, 40 mm, NPT | 1 | | 90924400 | Babbit, Back, +0.25 | 3 |
| 15. | 98206000 | Rubber Plug | 7_ | 41. | 99448000 | Screw, M12 x 150 | 8 | | 90924500 | Babbit, Back, +0.50 | 3_ |
| 16. | 99313800 | Screw | 6 | 42. | 99429500 | Screw, M12 x 35 | 14 | 61. | 90924000 | Babbit, Front | 3 |
| 17. | 71020035 | Crankshaft | 1 | 43. | 71210136 | Valve Cover | 2 | | 90924100 | Babbit, Front, +0.25 | 3 |
| 18. | 91500000 | Key | 1 | 44. | 71211170 | Plug | 6 | | 90924200 | Babbit, Front, +0.50 | 3 |
| 19. | 71150022 | Crankcase Cover, Open | 1 | 45. | 90525000 | Anti-extrusion Ring | 6 | 63. | 71225951 | Plug, Cover, Crankcase | 3 |
| 20. | 90170000 | Crankshaft Oil Seal | 1_ | 46. | 90388900 | O-ring | 12 | 64. | 71225851 | Plug, Crankcase | 6 |
| 22. | 90060600 | Circlip | 6 | | | | | | | | |
| 23. | 71050015 | Plunger Guide | 3 | | | | | HT150I | RCK | Rail Conversion Kit | |

REPAIR KITS

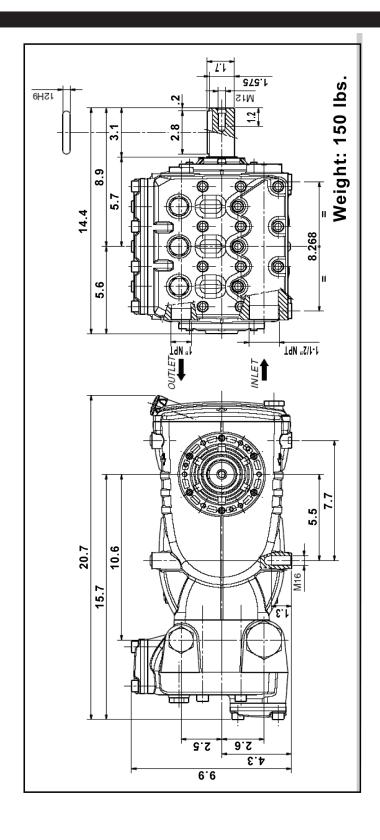
| KIT NO. | K2012 | K2013 | K2033 | K2034 |
|-------------------------------------|-----------------------------------|------------------------------------|--------|---------------------------|
| ITEM NO'S INCLUDED IN KIT | 46, 47, 48, 49 50, 51, 52 (55) | 46, 47, 49, 50, 51, 52, 53 (56) | 32, 35 | 30, 31, 32, 33, 34, 35 |
| NUMBER OF ASSY'S IN KIT | 3 | 3 | 3 | 1 |
| NO. OF CYLINDERS KIT SERVICES | 3 | 3 | 3 | 1 |

TORQUE SPECS*

| Position | FtLbs. | Nm. |
|----------|--------|-----|
| 9 | 7.4 | 10 |
| 11 | 29.5 | 40 |
| 16 | 22 | 30 |
| 29** | 14.7 | 20 |
| 36 | 110.6 | 150 |
| 38 | 110.6 | 150 |
| 41 | 59.0 | 80 |
| 42 | 88.5 | 120 |
| 54 | 29.5 | 40 |
| 58 | 29.5 | 40 |



DIMENSIONS



Ref 300607 Rev.H 12-15

